

KB1270F1 12V 7Ah(20hr) - Security

The rechargeable batteries are lead-lead dioxide systems. The dilute sulfuric acid electrolyte is absorbed by separators and plates and thus immobilized. Should the battery be accidentally overcharged producing hydrogen and oxygen, special oneway valves allow the gases to escape thus avoiding excessive pressure build-up. Otherwise, the battery is completely sealed and is, therefore, maintenance-free, leak proof and usable in any position.



Battery Construction

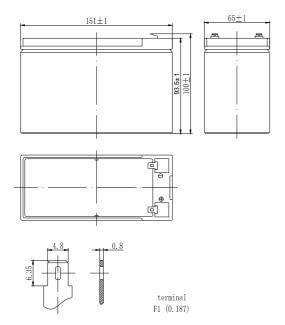
	Component	Positive plate	Negative plate	Container	Cover	Safety valve	Terminal	Separator	Electrolyte
ı	Raw material	Lead dioxide	Lead	ABS	ABS	Rubber	Copper	Fiberglass	Sulfuric acid

General Features

- Absorbent Glass Mat (AGM) technology for efficient gas recombination of up to 99% and freedom from electrolyte maintenance or water adding.
- Not restricted for air transport-complies with IATA/ICAO Special Provision A67.
- UL-recognized component.
- Can be mounted in any orientation.
- Computer designed lead, calcium tin alloy grid for high power density.
- Long service life, float or cyclic applications.
- · Maintenance-free operation.
- Low self discharge.

Dimensions and Weight

Length(mm / inch)	.151 / 5.94
Width(mm / inch)	65 / 2.56
Height(mm / inch)	93.5 / 3.68
Total Height(mm / inch)	100 / 3.94
Approx. Weight(Kg / lbs)	2.32 / 5.12



Performance Characteristics

Nominal Voltage	12V
Number of cell	6
Design Life · · · · · · · · · · · · · · · · · · ·	3~5 years
Nominal Capacity 77°F(25°C)	•
20 hour rate (0.35A, 10.5V)	- 7Ah
10 hour rate (0.68A, 10.5V)	
5 hour rate (1.13A, 10.5V)	. 5.65Ah
1 hour rate (4.56A, 9.6V)	. 4.56Ah
Internal Resistance	
Fully Charged battery 77°F(25°C)	28mOhms
Self-Discharge	
3% of capacity declined per month at 20°C(av	erage)
Operating Temperature Range	
Discharge	20~60°C
Charge	10~60°C
Storage · · · · · · · · · · · · · · · · · · ·	20~60°C
Max. Discharge Current 77°F(25°C) · · · · · · · · · · ·	··105A(5s)
Short Circuit Current	350A
Charge Methods: Constant Voltage Charge 77°F	 -(25°C)
Cycle use	
Maximum charging current	
Temperature compensation	
Standby use	- 13.6-13.8V
Temperature compensation	20mV/°C

Discharge Constant Current (Amperes at 77°F25°C)

•				•		•				
End Point Volts/Cell	5min	10min	15min	30min	1h	3h	5h	10h	20h	
1.60V	29.1	18.4	14.8	8.30	4.56	1.84	1.26	0.70	0.363	
1.65V	27.5	17.5	14.2	7.90	4.40	1.80	1.22	0.69	0.359	
1.70V	26.0	16.7	13.6	7.62	4.22	1.74	1.17	0.69	0.355	
1.75V	24.4	15.7	13.0	7.24	4.04	1.68	1.13	0.68	0.350	
1.80V	22.8	14.8	12.4	7.03	3.84	1.63	1.08	0.66	0.344	

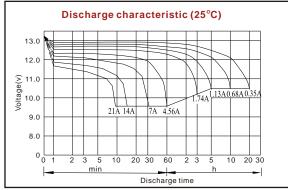
Discharge Constant Power (Watts at 77°F25°C)

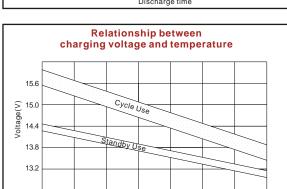
End Point Volts/Cell	5min	10min	15min	30min	45min	1h	2h	3h	5h
1.60V	52.0	35.1	27.5	15.2	11.50	8.97	5.06	3.59	2.33
1.65V	49.4	33.3	26.5	14.6	11.00	8.59	4.94	3.50	2.29
1.70V	46.9	31.6	25.4	14.0	10.50	8.23	4.80	3.40	2.25
1.75V	44.5	29.8	24.3	13.4	10.10	7.99	4.65	3.30	2.21
1.80V	41.6	28.0	23.3	12.9	9.75	7.62	4.50	3.19	2.15

(Note)The above characteristics data are average values obtained within three charge/discharge cycles not the mimimum values.



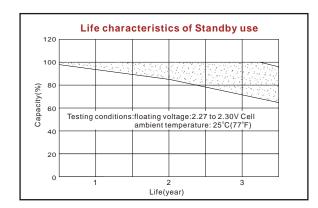
KB1270F1 12V7Ah - Security

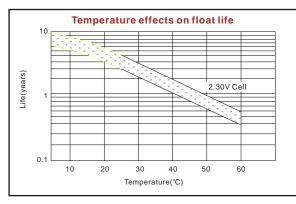


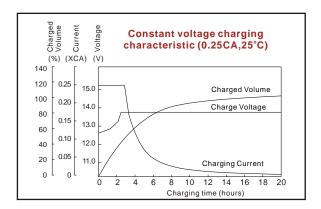


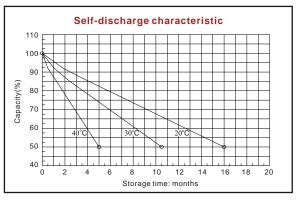
10 20 30 Ambient temperature(°C)

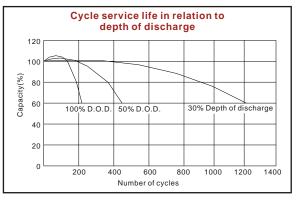
-10

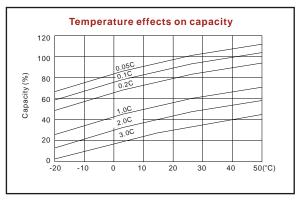














60









